
HELP YOUR CHILD LEARN TO READ

a presentation by Mathew Needleman www.opencourtresources.com

Study Tips


homework and reading



HOMEWORK



HOMEWORK




SAME QUIET PLACE




SLEEP



8 HOURS



READING



VISIT LIBRARY

READING




READ TO CHILD IN ENGLISH OR SPANISH






LISTEN TO CHILD READ




READ, READ, READ BOOKS AND MORE!

Learning to Read


1. Phonemic Awareness



PUT SOUNDS TOGETHER ORALLY



MAKE RHYMING WORDS




Learning to Read

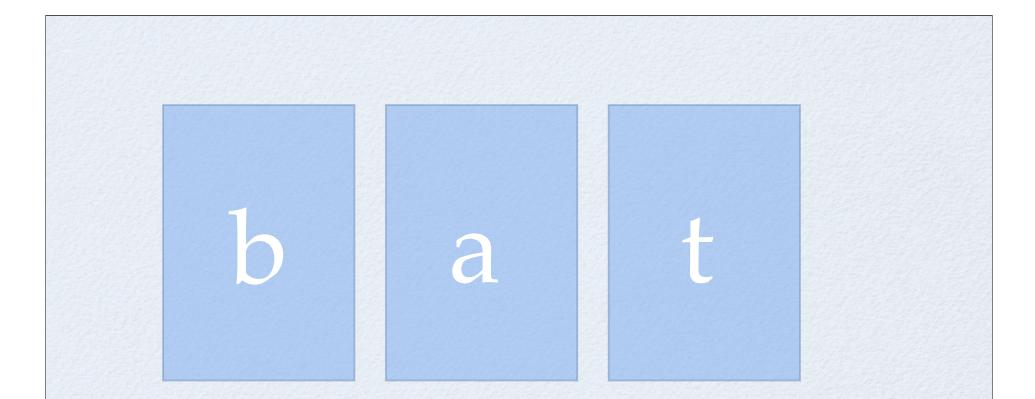
2. Phonics




BLENDING WORDS



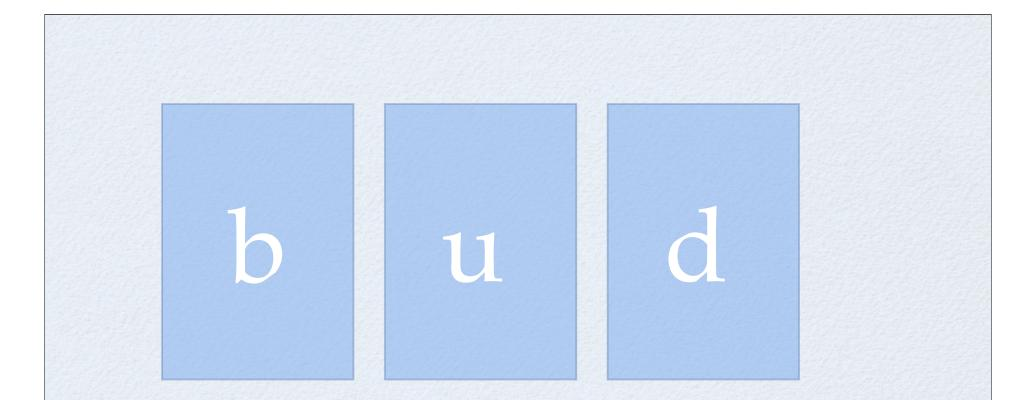
Create flash cards with letters on them.



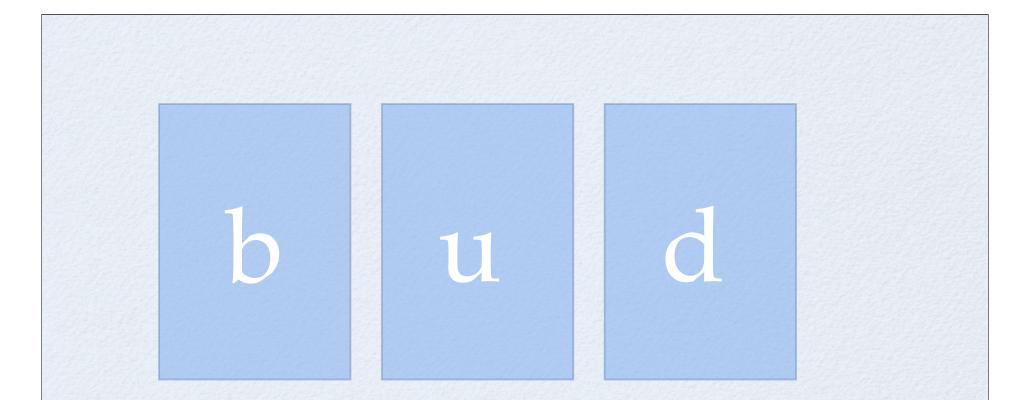
First practice initial consonant replacement.




final consonant replacement




vowel sound replacement



Game: How do I change bud into bid?



Game: How do I change bid into bide?



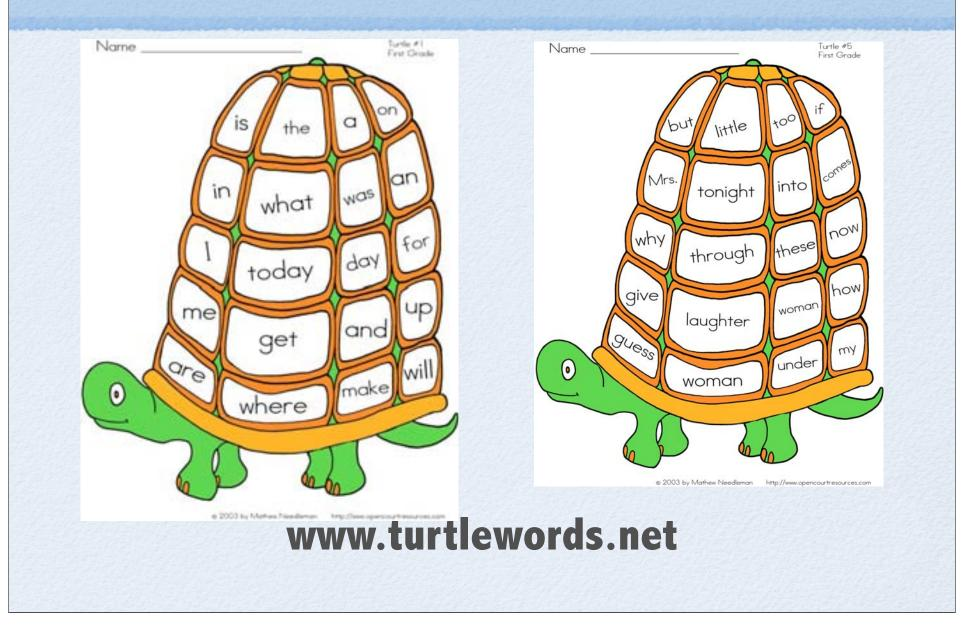
Learning to Read

3. High frequency words



MEMORIZING HIGH FREQUENCY WORDS

HIGH FREQUENCY WORDS



READING BOOKS

Listen to your child read.





Follow words with finger as you read (called tracking).

WEB SITES TO SUPPORT



www.opencourtresources.com

www.turtlewords.net



www.starfall.com